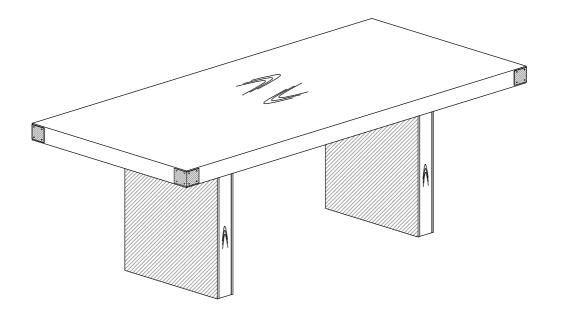


# SELENA

# **ASSEMBLY INSTRUCTIONS**



# - PARTS LIST —

LABEL	PICTURE	DESCRIPTION	QTY
Α		Table top	1
В		Leg	2

### HARDWARE -

LABEL	PICTURE	DESCRIPTION	QTY
С		Allen Key Ø5	1
D		Screw M8*25	32
E		Spring Washer M8	32
F		Flat Washer Ø16-Ø8*1.5	32
G		Connector 70*10*170	4

#### **BEFORE BEGINNING ASSEMBLY:**



Read instructions cover to cover



Have two adults on hand for assembly



Do NOT assemble on flooring or carpet. Assemble on a clean nonmarring surface (ex: packing foam)

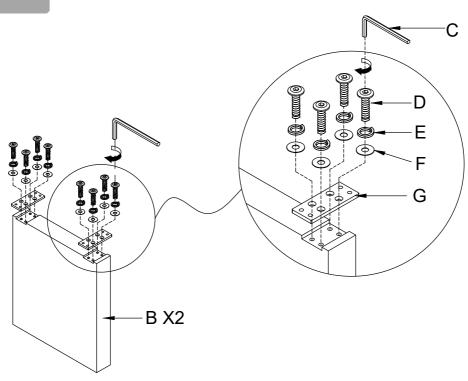


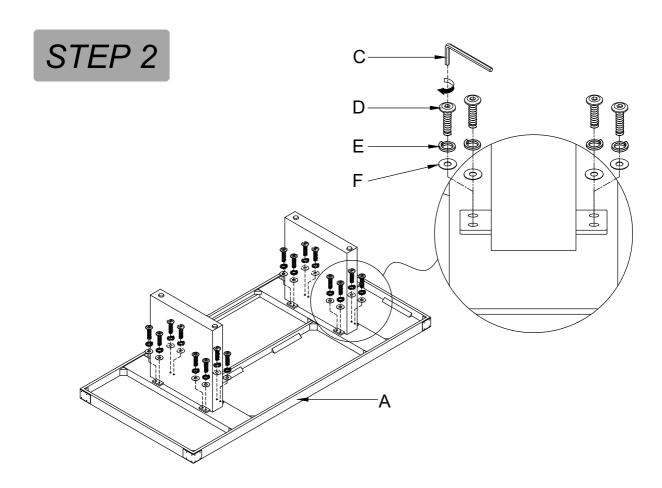
Save all packaging until assembly is completed

Need a part? Call TOV at 516-888-3355 or email service@tovfurniture.com

# **ASSEMBLY STEPS**

# STEP 1





# **CARE & MAINTENANCE -**



Do not put hot items directly on furniture surface.



Do not clean furniture with harsh cleansers or polish.



Dust and wipe up spills using a clean, non-colored, lint-free cloth.



Stains may be removed with mild soap solution and damp cloth.



Do not place furniture under direct sunlight.



Do not place furniture near heating or cooling vents.



Do not write on furniture without a padded barrier to protect the surface.



Do not place furniture outside. For indoor use only.