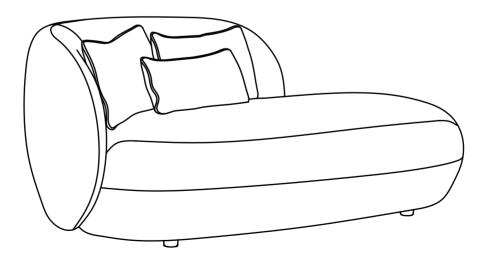


# Galet

## **Assembly Instructions**



## PARTS LIST ———

LABEL	PICTURE	DESCRIPTION	QTY
А		Sofa	1
В		Leg	5

#### **BEFORE BEGINNING ASSEMBLY:**



Read instructions cover to cover



Have two adults on hand for assembly



Do NOT assemble on flooring or carpet. Assemble on a clean nonmarring surface (ex: packing foam)

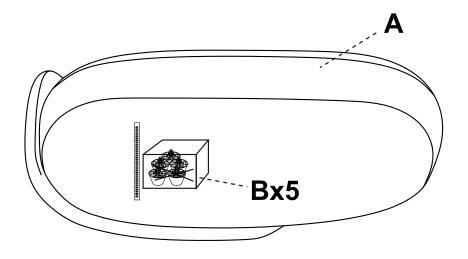


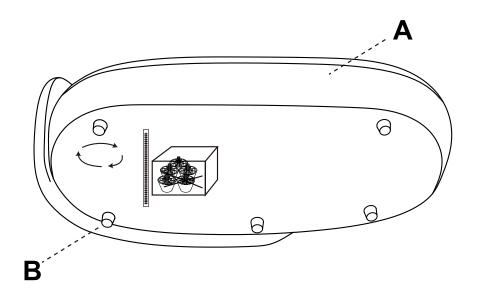
Save all packaging until assembly is completed

Need a part? Call TOV at 516-888-3355 or email service@ tovfurniture.com

## **ASSEMBLY STEPS**

## STEP 1





> Position the product bottom-side up and simply screw the legs into the pre-drilled holes as illustrated.

### CARE & MAINTENANCE —



Do not put hot items directly on furniture surface.



Do not clean furniture with harsh cleansers or polish.



Dust and wipe up spills using a clean, non-colored, lint-free cloth.



Stains may be removed with mild soap solution and a damp cloth



Do not place furniture under direct sunlight.



Do not place furniture near heating or cooling vents.



Do not write on furniture without a padded barrier to protect the surface.



Do not place furniture outside, for indoor use only.