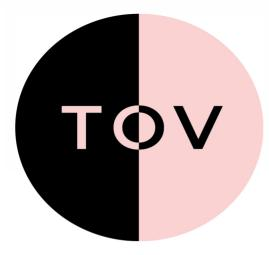
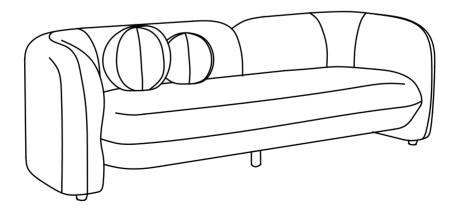
AMELIE SOFA



## Amelie

## **Assembly Instructions**



LABEL	PICTURE	DESCRIPTION	QTY
A		Sofa	1
В		Leg	4
с	-	Mid Leg	1

## **BEFORE BEGINNING ASSEMBLY:**



Read instructions cover to cover



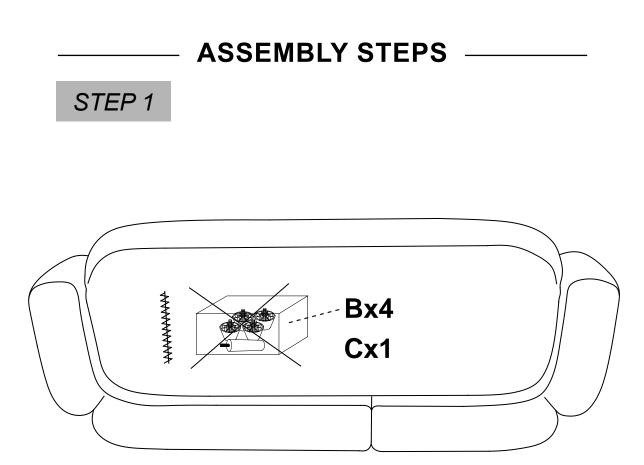
Have two adults on hand for assembly



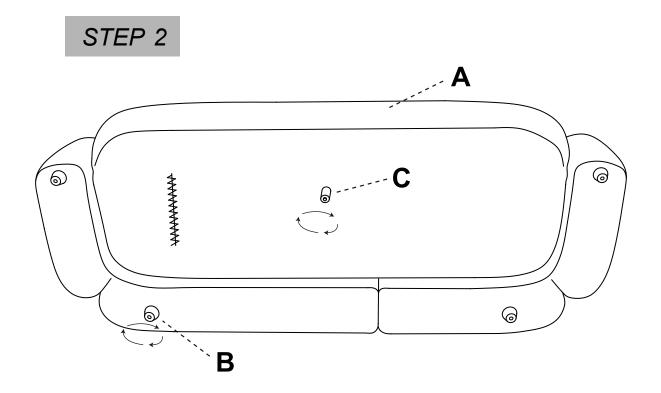
Do NOT assemble on flooring or carpet. Assemble on a clean nonmarring surface (ex: packing foam)



Save all packaging until assembly is completed Need a part? Call TOV at 516-888-3355 or email service@tovfurniture.com



> Open the zippered compartment to remove the legs



> Position the product bottom-side up and simply screw the legs into the pre-drilled holes as illustrated

## CARE & MAINTENANCE —



Do not put hot items directly on furniture surface.



Do not clean furniture with harsh cleansers or polish.



Dust and wipe up spills using a clean, non-colored, lint-free cloth.



Stains may be removed with mild soap solution and a damp cloth



Do not place furniture under direct sunlight.



Do not place furniture near heating or cooling vents.



Do not write on furniture without a padded barrier to protect the surface.



Do not place furniture outside, for indoor use only.