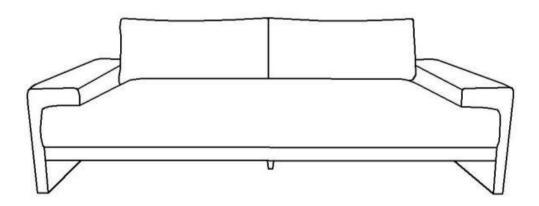
Maeve Sofa



# **MAEVE** ASSEMBLY INSTRUCTIONS



LABLE	PICTURE	DESCRIPTION	QTY
A		Sofa Body	1
В		Back Cushion for Sofa	2
с		Loveseat Body	1

#### **BEFORE BEGINNING ASSEMBLY:**



Read instructions cover to cover



Have two adults on hand for assembly

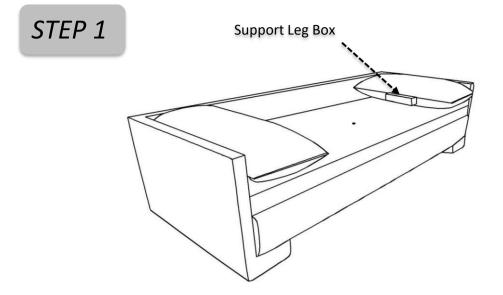


DO NOT assemble on flooring or carpet. Assemble on a clean non-marring surface(ex: packing foam)

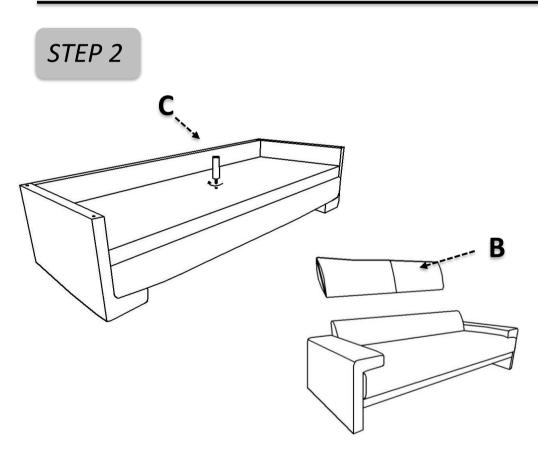


Save all packaging until assembly is completed

> Please follow the assembly instruction illustrated below.



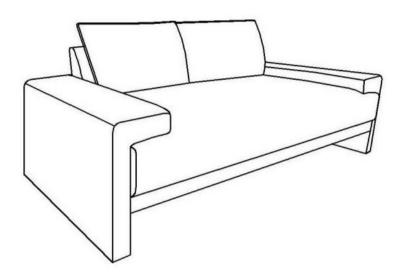
#### > Find the back cushion and middle leg box at the bottom of the product.



- > Screw the support leg into the buttom of the sofa.
- > Place the back cushions on the sofa.

### **ASSEMBLY STEPS**

STEP 3



> ASSEMBLY COMPLETED.

## CARE & MAINTENANCE

