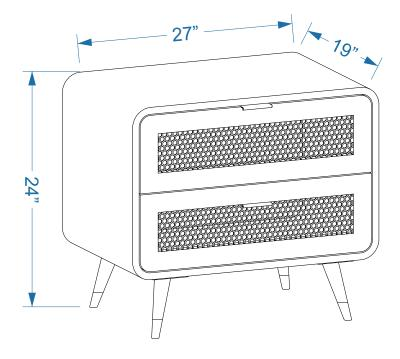


# CHRISTINE

# **ASSEMBLY INSTRUCTIONS**



## — PARTS LIST

LABEL	PICTURE	DESCRIPTION	QTY
А		CHEST	1
В		LEG	2

### **HARDWARE**

LABEL	PICTURE	DESCRIPTION	QTY
С		WASHER Ø8/19xH1.5mm	10
D		SCREW M8x35	10
Е		WRENCH M4x60	1

#### **BEFORE BEGINNING ASSEMBLY:**



Read instructions cover to cover



Have two adults on hand for assembly



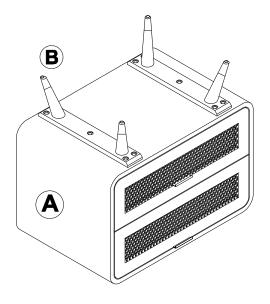
Do NOT assemble on flooring or carpet. Assemble on a clean nonmarring surface (ex: packing foam)

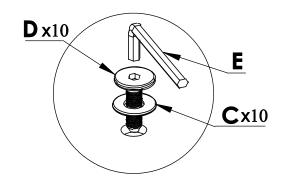


Save all packaging until assembly is completed

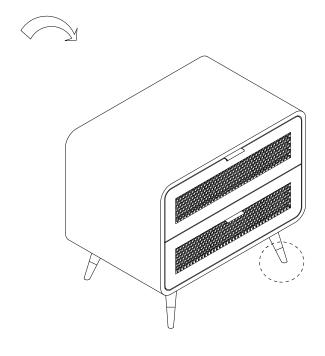
# **ASSEMBLY STEPS**

## STEP#1





## STEP#2



Adjust leveler as needed

