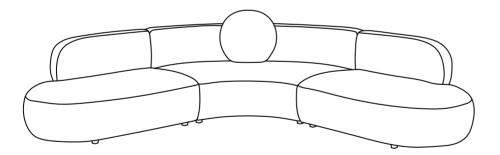



BROOHAH

Assembly Instructions





PARTS LIST —

LABEL	PICTURE	DESCRIPTION	QTY
A		Left Chaise	1
В		Corner	1
С		Right Chaise	1

BEFORE BEGINNING ASSEMBLY:



Read instructions cover to cover



Have two adults on hand for assembly



Do NOT assemble on flooring or carpet. Assemble on a clean nonmarring surface (ex: packing foam)

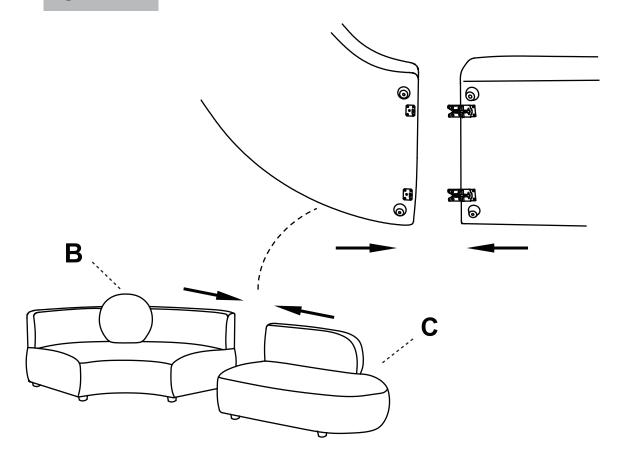


Save all packaging until assembly is completed

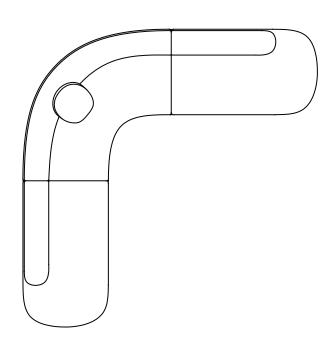
Need a part? Call TOV at 516-888-3355 or email service @tovfurniture.com

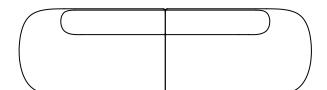
ASSEMBLY STEPS

STEP 1



———— SOFA SPLICING METHOD ————





CARE & MAINTENANCE —



Do not put hot items directly on furniture surface.



Do not clean furniture with harsh cleansers or polish.



Dust and wipe up spills using a clean, non-colored, lint-free cloth.



Stains may be removed with mild soap solution and a damp cloth



Do not place furniture under direct sunlight.



Do not place furniture near heating or cooling vents.



Do not write on furniture without a padded barrier to protect the surface.



Do not place furniture outside, for indoor use only.