
Metropolitan Forest Green Velvet Chair

<u>Assembly Instructions</u>



<u>Parts List</u>			
Label	Picture	Description	QTY
А		Seat	1
В		Chair Leg	1

### **Hardware**

Label	Picture	Description	QTY
F		Bolt	4
G		Flat Washer	4
Н	0	Thick Washer	4
I		Allen Key	1

## **Assembly Preparation**

#### **Before Beginning Assembly:**



Read instructions, cover to cover-



Have 2 adults on hand for assembly-



Do not assemble on flooring or carpet-



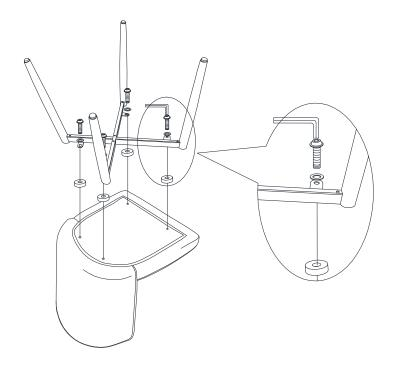
· Assemble on a clean non-marring surface (packing foam)-



Save all packaging until finished-


# **Assembly Steps**

# Step 1



Place the seat faced down as shown
Align the holes of the leg frame and seat and attach with provided hardware.

# Step 2



#### **Care & Maintenance**



Do not put hot items directly on furniture surface.



Do not clean furniture with harsh cleansers or polish.



Do not place furniture under direct sunlight.



Do not place furniture near heating or cooling vents.



Do not write on furniture without a padded barrier to protect the surface.



Do not place furniture outside. For indoor use only.



Not for commercial use. For residential use only.



Stains may be removed with mild soap solution and damp cloth.



Dust and pick-up spills using a clean, non-colored, lint-free cloth.