
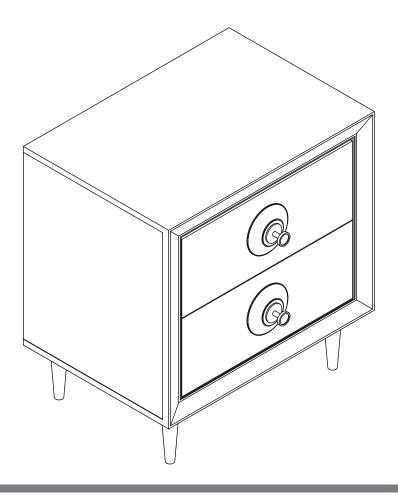
**Bovey Lacquer Side Table** 



# **BOVEY**

# **ASSEMBLY INSTRUCTIONS**



### **PARTS LIST**

LABEL	PICTURE	DESCRIPTION	QTY
1		Body	1
2		Leg	4
3	0	Handle Washer	2
4		Handle	2

#### **HARDWARE**

LABEL	PICTURE	DESCRIPTION	QTY
А		Furniture Tipping Restraint	2

#### **BEFORE BEGINNING ASSEMBLY:**



Read instructions cover to cover



Have two adults on hand for assembly



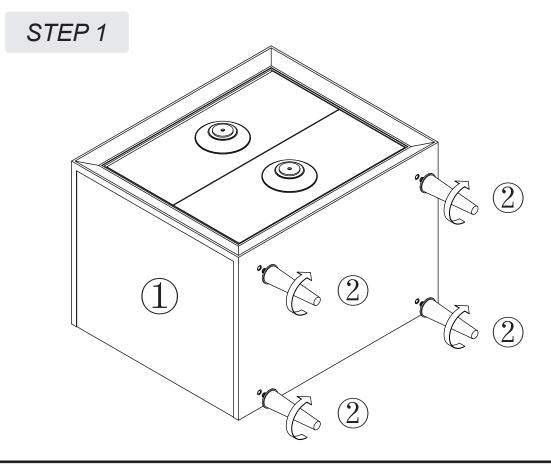
Do NOT assemble on flooring or carpet. Assemble on a clean nonmarring surface (ex: packing foam)

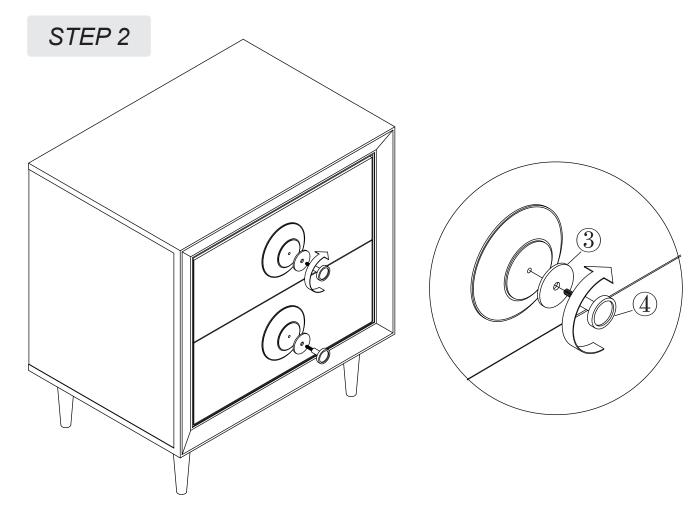


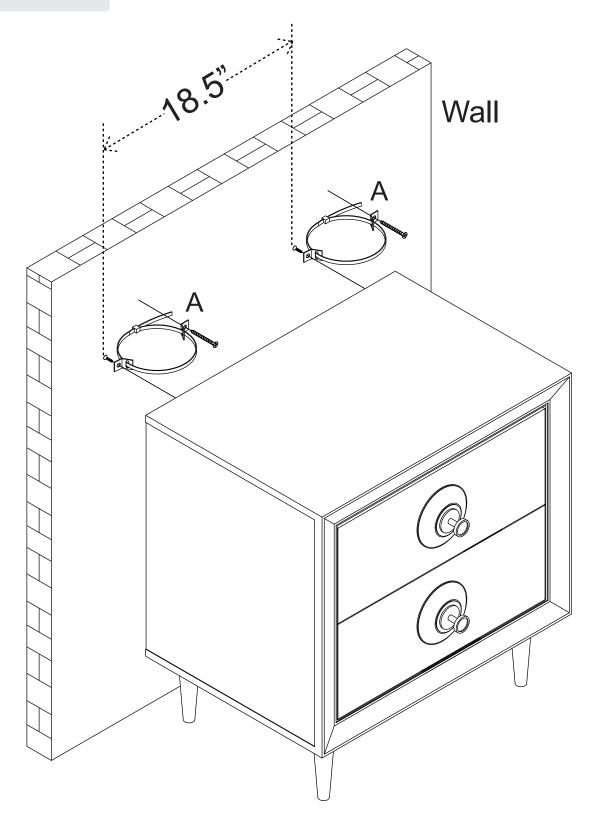
Save all packaging until assembly is completed

Need a part? Call TOV at 516-888-3355 or email service@tovfurniture.com

## ASSEMBLY STEPS —







### **CARE & MAINTENANCE –**



Do not put hot items directly on furniture surface.



Do not clean furniture with harsh cleansers or polish.



Dust and pick up spills using a clean, non-colored, lint-free cloth.



Stains may be removed with mild soap solution and a damp cloth.



Do not place furniture under direct sunlight.



Do not place furniture near heating or cooling vents.



Do not write on furniture without a padded barrier to protect the surface.



Do not place furniture outside, for indoor use only.